FaDIV-Syn: Fast Depth-Independent View Synthesis using Soft Masks and Implicit Blending

Andre Rochow University of Bonn

Max Schwarz University of Bonn

Michael Weinmann Delft University of Technology University of Bonn

Sven Behnke

rochow@ais.uni-bonn.de

schwarz@ais.uni-bonn.de

Abstract—Novel view synthesis is required in many robotic applications, such as VR teleoperation and scene reconstruction. Existing methods are often too slow for these contexts, cannot handle dynamic scenes, and are limited by their explicit depth estimation stage, where incorrect depth predictions can lead to large projection errors. Our proposed method runs in real time on live streaming data and avoids explicit depth estimation by efficiently warping input images into the target frame for a range of assumed depth planes. The resulting plane sweep volume (PSV) is directly fed into our network, which first estimates soft PSV masks in a self-supervised manner, and then directly produces the novel output view. This improves efficiency and performance on transparent, reflective, thin, and feature-less scene parts. FaDIV-Syn can perform both interpolation and extrapolation tasks at 540p in real-time and outperforms state-ofthe-art extrapolation methods on the large-scale RealEstate10k dataset. We thoroughly evaluate ablations, such as removing the Soft-Masking network, training from fewer examples as well as generalization to higher resolutions and stronger depth discretization. Our implementation is available¹.

I. Introduction

Novel view synthesis (NVS) aims to estimate images from novel viewpoints of a scene from images captured from one or more reference views.

This is of great relevance for numerous applications in virtual reality, 3D movies, computer games, and other areas where images have to be generated efficiently under arbitrarily chosen viewpoints. VR teleoperation of robots is a specific application (see Fig. 1). Here NVS can be employed to reduce latencies (e.g., instantaneously reacting to the viewpoint changes by the operator), to compensate camera workspace limits, or to generate third-person views. However, this application places special constraints on the NVS algorithm: Movement latency needs to be minimal to avoid VR sickness, i.e. novel views have to be generated in real time. On the other hand, scene latency, i.e. the time from image capture to display also needs to be minimal to allow efficient telemanipulation. This effectively rules out approaches which have a costly preprocessing step that generates a suitable representation for later interpolation. Note that NVS for VR teleoperation is of high importance for recently emerging Avatar systems [1, 2].

However, synthesizing novel views of a sparsely captured scene is challenging, as scene geometry and surface properties are unknown a priori and have to be inferred from the input views. Additionally, viewpoint changes induce both occlusions, where foreground objects occlude previously visible



Fig. 1: FaDIV-Syn extrapolates from two cameras (L,R) mounted in a stereo setup with human baseline (6.5 cm) to a pose outside of the baseline (denoted?). The network was trained on RealEstate10k [3] and generalizes to robotic teleoperation scenarios.

backgrounds, and disocclusions, which uncover previously invisible backgrounds. In the latter case, the disoccluded content has to be guessed from its context.

Our work is focused on the problem setting of real-time view interpolation and extrapolation from two RGB images, which show the scene from roughly the same direction—as, for example, when captured from a stereo camera mounted on a robotic system. We note, though, that we also show applicability to more input views.

Many stereo [4-7] and view synthesis [3, 8, 9] methods use Plane Sweep Volumes (PSVs) [10], which warp the input views on a range of parallel planes and thus pre-transform the input data under the assumption of a range of discrete depths. Usually, a disparity or depth map is estimated from the PSV, which is then used to project the input views into the target frame [9] or to generate representations such as multi-plane images [3, 8]. This approach exhibits a fundamental bottleneck, however: Imprecise or wrong depth estimates, which occur especially on uniform, transparent, thin, or reflective surfaces, will result in loss of information and lead to failures later on in the synthesis pipeline.

Our proposed method is related to Image-Based Rendering (IBR) approaches, but forgoes the geometry estimation step by directly operating on the PSV in the target view to produce

¹https://github.com/AIS-Bonn/fadiv-syn

the output RGB image, without computing explicit depth. To this end, we learn an RGB generator network which processes the PSV to directly synthesize the novel view and equip it with operations such as group convolutions and gated convolutions [11, 12], which are suitable for detecting layer-wise correspondences, masking of irrelevant areas within the layers, and blending. Unlike most IBR approaches, FaDIV-Syn has no explicit blending or inpainting stage, which avoids early and hard decisions, allowing the distribution of the blending and inpainting operations throughout the learned network. Only a single forward pass is required for view interpolation and extrapolation. Further, we demonstrate how gated convolutions can be used to learn self-supervised soft masks, which are predicted by a lightweight CNN to give a soft correspondence measure, which improves accuracy and provides insight on the network's method of operation.

In summary, our contributions include 1) a real-time view synthesis method operating on plane sweep volumes without requiring explicit geometry, 2) self-supervised learning of softmasks by introducing a gating module, and 3) a detailed evaluation on the large-scale RealEstate10k dataset [3], where we demonstrate our approach to outperform existing methods in terms of accuracy and runtime.

II. RELATED WORK

Novel view synthesis has gained much attention in recent years and a large variety of approaches has been presented. For a broader review, we refer to surveys by Nguyen et al. [13] and Tewari et al. [14].

Image Based Rendering (IBR): In contrast to classical rendering of 3D scenes using textured geometry, IBR methods render novel views by combining input images in the target pose [15–19, 9, 13, 20–24]. To be able to project the input images correctly, IBR methods still require geometry, often in the form of depth maps, which are either available or estimated. Recent approaches use blending to combine the images [15-17, 22]. Hedman et al. [16] learn the blending operation end-to-end. Riegler and Koltun [22] use a recurrent blending decoder in order to deal with a varying number of input images. In recent work [23], heuristic input image selection is replaced with a fully-differentiable synthesis block. Penner and Zhang [15] introduce soft visibility volumes, which encode occlusion probabilities and thus avoid early decisions, but require a larger number of input views. Kalantari et al. [9] synthesize novel views in light field datasets. They use the corner cameras to predict depth in the target view, which is then used to warp the input views. Nguyen et al. [13] introduce RGBD-Net, which first estimates depth using a multi-scale PSV, warps the input images into the target frame, performs explicit blending, and refines the warped image using a depthaware network. Similar to our approach, Flynn et al. [24] also directly build a PSV in the target view. Color is fused for each PSV plane pair and a separate network estimates depth probabilities for blending. Our method also works directly on the input images, but does not compute or require depth explicitly. Blending is learned implicitly by the network, together with detection and inpainting of extrapolated/disoccluded regions.

Geometry-based Approaches: Recent geometry-based approaches [25-28] use depth features to spatially project pixel information and refine these projections to a target view. Wiles et al. [27] and Chen et al. [29] process single input images, estimating monocular depth in an end-to-end fashion. Wiles et al. [27] implement a differentiable point cloud renderer that allows z-buffering and splatting. Chen et al. [29] predict depth in the target view using a transforming auto-encoder that explicitly transforms the latent code before entering the decoder. Similarly, Olszewski et al. [30] learn implicit voxel representations and transform encoded representations explicitly. Srinivasan et al. [28] predict RGB-D light fields from a single RGB image. They estimate precise scene geometry, render it to the target frame, and predict occluded rays using a second CNN. Choi et al. [26] predict depth probabilities along camera rays in multiple input images and unite them in the target camera pose. They discretize the number of possible depth values and therefore reduce the depth estimation problem to a classification problem. A more recent approach [31] learns novel view synthesis without target view supervision by performing two synthesis steps, initially to an arbitrary target pose and from there to a pose where ground truth is available. In contrast to these methods, FaDIV-Syn does not feature an explicit geometry representation. We argue that explicit geometry—besides requiring a higher computational effort-forces early resolution of ambiguities, which can lead to loss of information.

Multiplane and Layered Depth Images (MPIs/LDIs): A multiplane image consists of multiple depth planes, which store RGB and alpha values. Once computed for a set of input images, novel views can be synthesized very efficiently by warping and blending the individual layers. One can attempt to predict MPIs from single input images [32, 33]. Tucker and Snavely [33] train a network to estimate scale-invariant depth and require additional sparse point clouds to recover scale. Multiview approaches [8, 3, 34] use information from additional camera poses to place surfaces at the correct MPI layer. Plane sweeping [3] or warping [8] at different depths creates a suitable representation for the network. Mildenhall et al. [34] blend the layers of multiple MPIs to generate novel views with local light fields. Recently, Attal et al. [35] extended the key idea of multiplane images to multisphere images in order to synthesize 360° images in real-time, however, at lower resolution.

Other approaches [36–38] build on Layered Depth Images (LDI) [39], which store multiple RGB and depth values per pixel. Snavely et al. [36] train a CNN to predict a two-layered LDI, where the network learns to predict occluded pixels. Shih et al. [37] use an LDI representation to turn a single image into a 3D photo by inpainting color and depth of the occluded areas. While inspired by MPI approaches, FaDIV-Syn bypasses MPI generation and instead determines a novel view from multiple warped planes directly. It is applicable for dynamic scenes in real-time.

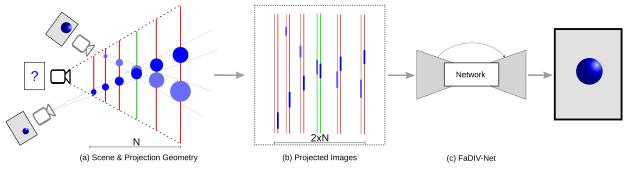


Fig. 2: The FaDIV-Syn architecture. (a) Input images (gray) are projected into the target camera (black) for each depth plane (red/green) defined in the target frame. For a particular surface in the scene (blue circle), there will be a depth plane where the projections most closely align (green). This plane corresponds to the approximate object depth. (b) The resulting projected images are stacked and fed into the view synthesis network (c), which directly predicts the target image.

Neural Rendering: In recent years, view synthesis approaches based on Neural Radiance Fields (NeRF) [40] have been introduced, which employ a neural network as a learnable density and radiance function over the scene volume. Novel views can be synthesized using classical volume rendering techniques. The sub-sequent improvements [41, 42, 19, 43] show impressive results on a variety of scenes and recent developments also achieve real-time inference [44–47]. However, with the exception of Wang et al. [19] and Sitzmann et al. [47], NeRFs typically have to be trained with hundreds of images of the target scene, making them unsuitable for dynamic scenes. While methods designed for dynamic scenes exist [43, 48–50], they require offline training or processing phases as well.

III. PROPOSED METHOD

The key idea of FaDIV-Syn, illustrated in Fig. 2, is to preprocess and transform the input images into the target frame, without making early and hard decisions. Of course, this transformation requires depth information. Instead of explicitly estimating depth, which exhibits problems for transparent, reflective, thin, and featureless surfaces, we sample multiple depth values and present the resulting possibilities to a deep neural network for learning image synthesis. The induced multi-plane representation is well-suited for view synthesis.

We present and evaluate our method for two input images (in the following denoted by I_1 and I_2) and one output image (I_O) . This scenario commonly occurs in many contexts, such as robotics, AR/VR, and mobile devices. We note though, that additional input views enhance the performance further (see Sec. IV-B). For all input cameras, we sample N depth planes and for each plane assume that the entire image lies on it. When projecting these planes into the target view, one could, for $N \to \infty$, determine each pixel's 3D position by searching for correspondences in the warped planes (see Figs. 2 and 4). When performing the synthesis task with a learned network, we can reduce N to a small number, since the network can learn to interpolate between planes with adjacent depth levels.

A. Plane Sweep Volumes for View Synthesis

Planar geometry is especially well-suited for camera-tocamera projection, since the resulting warping operation can be performed efficiently. We define the planes in the target image I_O (see Fig. 2), as it is commonly done in plane sweeping multi-view stereo approaches [10]. For each plane i with depth d_i , we define $P_k^{(i)}$ as the image resulting from projecting I_k onto the plane, and then into I_O . Using this representation, we can define a "hard-wired" view synthesis method f:

$$f(I_1, I_2, p) = \begin{cases} P_1^{(D(p))}(p) & \text{if } p \text{ visible in } I_1, I_2 \\ g(I_1, I_2, p) & \text{otherwise }, \end{cases}$$
(1)
$$D(p) = \underset{j}{\arg \max} Q(P_1^{(j)}, P_2^{(j)}, p),$$
(2)

$$D(p) = \arg\max_{i} Q(P_1^{(j)}, P_2^{(j)}, p), \tag{2}$$

where p = (x, y) is a pixel in the target image I_O , g is an inpainting method, D is the (internal) depth estimate, Q is a correspondence quality estimator, and j denotes the plane with optimal correspondence. Note that only images in P of the same depth need to be compared. Figure 4 shows an exemplary PSV where the idea presented in Eq. (1) is immediately apparent. Since perfect Q and g are, however, not known, we will learn a CNN approximating f.

Depth Discretization: For increasingly distant objects, the spatial error of projected pixels caused by wrong depth decreases. Therefore, it is legitimate to set a maximum depth. Our most efficient network uses 19 depth planes, which is much less compared to related methods [8, 3] but achieves significantly better accuracy (see Sec. IV). The depths are sampled in disparity space, where we linearly interpolate within a chosen disparity range.

B. View Synthesis Network

When generating a novel view directly from a PSV, disocclusion areas are not trivial to determine. Thus, our network must learn to distinguish between (1) areas of sufficient correspondences in the warped planes, (2) areas of no correspondence but sufficient correspondence in different planes, and (3) areas of disocclusion and occlusion. Hence, the network must learn under the constraint of geometric consistency to fuse and correct sufficiently corresponding areas from warped planes and recognize inpainting areas to fill them with realistic content. In contrast to Thies et al. [21], who also learn implicit blending, we avoid early and hard decisions in a



Fig. 3: View extrapolation on RealEstate10k [3] test set. Please see our supplementary video for an animated version of this figure that shows both inter- and extrapolation along a trajectory.




Fig. 4: Plane sweep volume (PSV). Four planes of the scene in Fig. 3 with α -blended projections of the two input images. Note that RealEstate10k only provides estimated global scale, so the given plane distances are up to a scale. Exemplary areas with good correspondence between the two input views are marked in red. Forwarding the corresponding regions would already yield an approximate solution.

depth estimation stage, which may lead to quality degradation later in the pipeline.

Our network is divided into several components (see Fig. 5): A soft-masking network, a gating section, and the final fusion network.

1) Soft-Masking Network: The Soft-Masking (SM) network operates on the input PSV and generates approximate PSV masks that guide the further synthesis process. Ideally, the output mask m should be the correspondence quality measure $Q(P_1^{(j)}, P_2^{(j)})$ (see Eq. (1)). In practice, the entire pipeline is trained end-to-end without direct supervision on the masks.

As shown in Fig. 6, the SM network learns meaningful correspondence masks that correlate closely with depth in the scene. Since there is a large amount of overlap, we conclude that the later fusion network uses the inferred masks mostly to eliminate areas of poor correspondence, but keeps multiple possibilities to make final decisions in deeper layers. We thus denote these representations as *soft masks*.

To generate m, we implement an hourglass network module with four downsampling and four upsampling blocks. Each block has one convolution followed by average pooling or bilinear upsampling. The module processes the PSV (P_1, P_2) as $2 \times N$ input planes in grayscale and outputs $2 \times N$ feature maps. For each plane, we encourage the network to

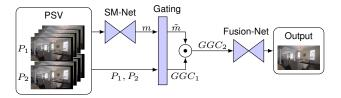


Fig. 5: View synthesis network architecture. The Soft-Masking (SM) network computes layer-wise masks from the PSV, which are used for gating. The fusion network then produces the final output image from the gated PSV.

learn a binary classification mask by applying the softmax function (separately for each plane). For details we refer to the supplementary material.

2) Learned Gating: We send the entire PSV through a gating section. This way, the network can eliminate areas of low correspondence.

Gated convolutions [11] have recently shown promising results in image inpainting [12]. Instead of $C(W_f,I)=\sigma(W_f\circledast I)$, a gating layer calculates the non-linear output

$$GC(W_f, W_g, I) = \sigma_1(W_f \circledast I) \odot \sigma_2(W_g \circledast I),$$
 (3)

where \odot denotes the element-wise multiplication and \circledast the convolution. W_g, W_f are two different convolutional filters, and σ_1, σ_2 are activation functions. The formula shows that gating directly influences the actual feature extraction and can thus adapt it to the context. Gating layers can help the network especially with performing masking-like operations (e.g. when recognizing corresponding depth planes), performing blending, or determining inpainting areas [12].

To avoid hard decisions, we allow the gating stage to incorporate the mask m in a learned fashion by adding convolutional layers that can modify the mask and features before the actual multiplication (see Fig. 5). We note that the network may also learn to ignore the provided mask.

Since the depth planes are aligned, we can be sure that corresponding areas only appear in corresponding planes (see Fig. 2). Hence, we can restrict the convolutions through grouping under the assumption that other planes are initially irrelevant to the considered plane pair.

We concatenate the estimated masks m to the input plane pairs $P_1^{(j)}, P_2^{(j)}$ and activate the gating feature extraction with a sigmoid (σ) , which creates a mask $\tilde{m} \in [0, 1]$:




Fig. 6: Self-supervised soft masking. Predicted image (left) and learned mask activations (right). The masks are normalized (dark = high activation). The PSV layer depth is up to scale. Note how the learned masks correlate with depth in the scene.

$$GGC_1^{(j)} = \text{ReLU}(W_1 \circledast [P_1^{(j)}, P_2^{(j)}, m^{(j)}]),$$
 (4)

$$\tilde{m}^{(j)} = \sigma(W_2 \circledast GGC_1^{(j)}), \tag{5}$$

$$GGC_2^{(j)} = \text{ReLU}(W_3 \circledast GGC_1^{(j)}) \odot \tilde{m}^{(j)}, \tag{6}$$

where W denotes the learned weights.

By allowing self-supervised learning of a suitable mask presentation and incorporation, we thus (i) keep the key idea of our approach to not estimate depth explicitly, (ii) keep the complexity of the mask generator bounded, and (iii) avoid early projection errors due to the depth discretization.

3) Fusion Network: Finally, the gated PSV features enter the fusion and inpainting module (Fusion-Net in Fig. 5). It is based on a U-Net [51] architecture and consists of four downsampling and four upsampling blocks with skip connections and a dilated convolution in the middle. For upsampling, we use bilinear interpolation. Each downsampling block consists of two convolutions with batch normalization and ReLU activation. The second convolution has a stride of two for downsampling. The final output of the fusion network, following a tanh activation, is the predicted RGB image \hat{I}_O .

Variant without soft masking (NoSM): To validate the effect of soft masking, we also tested generating novel views without the SM network. Here, the gating section receives only P_1, P_2 as input. In this setup, the network must learn to spread the correspondence estimation throughout the layers. We therefore use Gated Convolutions in each downsampling layer and increase the number of feature-maps in deeper layers. Note that both manipulations are parameter-intensive and increase the accumulated number of parameters by approximately 33%-55%, depending on the number of PSV planes.

Architecture details can be found in the supplementary.

C. Training

The whole pipeline is trained end-to-end in a supervised manner from a triple (I_1,I_2,I_O) with known camera poses and intrinsics. We define the loss function

$$\mathcal{L}(\hat{I}_O, I_O) = \lambda_1 \mathcal{L}_1(\hat{I}_O, I_O) + \lambda_p \mathcal{L}_{perceptual}(\hat{I}_O, I_O), \quad (7)$$

where the perceptual loss is based on a VGG-19 [52] network Ψ pretrained on ImageNet. It is defined as

$$\mathcal{L}_{perceptual}(\hat{I}_O, I_O) = \sum_{l}^{L} \frac{w_l}{N_{\Psi_l}} |\Psi_l(\hat{I}_O) - \Psi_l(I_O)|, \quad (8)$$

where $\Psi_l(\cdot)$ is the activation of the l-th layer, w_l is a weight factor of the l-th layer and N_{Ψ_l} are the number of elements

in the l-th layer. We train the network with a batch size of 20, a learning rate of 1e-4, and the Adam optimizer with $\beta_{1,2}=(0.4,0.9)$ on two NVIDIA A6000 GPUs with 48 GiB RAM. Training takes four days for images of 288p resolution. Training for a higher resolution of 576p is only possible with a batch size of six and takes up to three weeks.

For 288p images, we train the networks for 300k-350k iterations, whereas for 576p images we increase the number of iterations accordingly to adjust to the smaller batch size. Within this range, we use early stopping based on the validation score to select the model for evaluation.

IV. EVALUATION

We train and evaluate our method on the challenging RealEstate10k dataset introduced by Zhou et al. [3], which contains approx. 75k video clips extracted from YouTube videos, showing mostly indoor scenes. The large variety in the dataset allows generalizing to different scenarios (see Fig. 1). All videos have been automatically annotated with camera intrinsics and camera trajectories using ORB-SLAM2 [53] and bundle adjustment. Monocular SLAM cannot recover global scale, so the sequences have been scaled so that the near geometry lies at approx. 1.25 m [3]. We divide the official *train* split further into 54k training and 13.5k validation sequences. All our tests are done using the official test split, where the extrapolation experiments use the data provided by Shih et al. [37]. For all experiments, we evaluate the quality of generated images with the PSNR, SSIM [54], and LPIPS [55] metrics.

A. Extrapolation

The first, more challenging task is extrapolation, i.e. the target view is outside of the provided input views. We start from a pre-trained interpolation network (see Sec. IV-B) and add extrapolation sequences. Extrapolation and interpolation triplets are mixed in the ratio 80% to 20% during training. These are randomly sampled from video sequences, ensuring a distance $d_1 \in [3,5]$ between the input frames I_0,I_1 , as well as that the target frame I_0 is $d_2 \in [5,7]$ frames after I_1 .

Shih et al. [37] evaluated an array of related methods for extrapolation tasks. In order to test view synthesis accuracy, they generated 1500 random triplets from the test data set. We follow the same evaluation protocol. Note that these experiments are carried out at a resolution of 1024×576 .

| | уb | | | | | Depth | [m] |
|----------------|--------------|-------|-------|--------|--------|-------|-----|
| Method | 576p | SSIM↑ | PSNR↑ | LPIPS↓ | Params | min | max |
| Stereo-Mag [3] | √ | .8906 | 26.71 | .0826 | 17M | 1.0 | 100 |
| PB-MPI [8] | ✓ | .8773 | 25.51 | .0902 | 6M | 1.0 | 100 |
| LLFF [34] | ✓ | .8062 | 23.17 | .1323 | 682K | 1.0 | 100 |
| Xview [26] | ✓ | .8628 | 24.75 | .0822 | 58M | - | - |
| 3D-Photo [37] | \checkmark | .8887 | 27.29 | .0724 | 119M | - | - |
| Ours-32 | √ | .9036 | 29.41 | .0521 | 12M | 1.0 | 100 |
| Ours-32 | | .9020 | 29.39 | .0556 | 12M | 1.0 | 100 |
| Ours-32-NoSM | \checkmark | .8891 | 28.83 | .0613 | 16M | 1.0 | 100 |
| Ours-32-NoSM | | .8865 | 28.67 | .0650 | 16M | 1.0 | 100 |
| Ours-19 | \checkmark | .9007 | 29.25 | .0531 | 9M | 1.0 | 100 |
| Ours-19 | | .8985 | 29.04 | .0583 | 9M | 1.0 | 100 |
| Ours-19-NoSM | | .8801 | 28.30 | .0679 | 14M | 1.0 | 100 |
| Ours-17-NoSM | \checkmark | .8790 | 28.13 | .0674 | 14M | 0.3 | 16 |
| Ours-17-NoSM | | .8750 | 27.96 | .0695 | 14M | 0.3 | 16 |

TABLE I: Extrapolation results on RealEstate10k [3]. All variants without \checkmark are trained with 288p, but evaluated on 576p. Ours-N denotes a network with N PSV planes, while NoSM refers to ablations without the Soft-Masking network.

| | | Depth [m] | | | |
|--|--------------------------------|----------------------------------|----------------------------------|--------------------------|--------------------------|
| Method | PSNR↑ | SSIM↑ | LPIPS↓ | min | max |
| Stereo-Mag [3] | 28.20 | .9209 | .0783 | 1.0 | 100 |
| Ours-32 Ours-32-NoSM Ours-19 Ours-19-NoSM | 32.71 32.02 32.17 31.05 | .9448 .9343 .9433 .9241 | .0361 .0429 .0386 .0464 | 1.0 1.0 1.0 1.0 | 100 100 100 100 |

TABLE II: Interpolation results. Our networks are trained for 288p but evaluated in twice the resolution, i.e. 576p. We compare against Stereo-Mag [3], which was trained for higher resolution.

Results: As shown in Table I, we outperform current state-of-the-art methods on RealEstate10k by significant margins in all metrics. Reducing the number of depth layers decreases the performance only slightly (Ours-19). To evaluate the Soft-Masking network, we also evaluate ablations without it (NoSM). However, removing the Soft-Masking network results in a noticeable drop in performance. We note that NoSM variants still achieve significantly higher PSNR and LPIPS values than related methods (see Table I), however, they score lower (or similar) in SSIM compared to Stereo-Mag [3] and 3D-Photo [37].

We also note that FaDIV-Syn can be trained at half resolution and evaluated at full resolution without compromising much performance. Interestingly, ablations without the SM network generalize less well to higher resolutions.

All our variants have less or equal PSV planes compared to other approaches based on plane sweeping (Stereo-Mag: 32, PB-MPI: 64, LLFF: 32). Our main competitors Stereo-Mag [3] and 3D-Photo [37] use significantly more learned parameters (17M and 119M), as shown in Table I.

We show exemplary extrapolated views in Figs. 1 and 7.

B. Interpolation

The second interesting problem setting is interpolation, i.e. when the target camera pose is roughly between the two input frames of a video sequence. For this, we randomly choose a




Fig. 7: Extrapolation on the RealEstate10k test set.

target image I_O and source frames I_1 and I_2 before and after it, respectively. The distances $\Delta t_1, \Delta t_2$ are uniformly sampled from the interval [4,13]. Note that extrapolation may still occur in this mode, since the camera seldomly moves perfectly on a straight line. We perform both training and evaluation based on the image resolution of 518×288 unless otherwise mentioned.

In Table II we compare our approach to our main competitor Stereo Magnification [3] for interpolation, which we outperform in all metrics. Note that our networks generalize from a training image size of 512×288 to 1024×576 at inference, while Stereo-Mag was trained for higher resolution explicitly. Looking at the ablations, we again achieve better generalization ability in the variants with soft masking (especially in comparison with Table III).

In our ablation study in Table III, reducing the number of PSV planes clearly reduces performance. However, removing the soft-masking network (NoSM variant) has a much bigger impact, so that the F-19 network outperforms the F-32-NoSM variant with significantly more depth planes.

Three source views: In order to demonstrate FaDIV-Syn's capability to handle more than two input views, we also report

| | $\Delta t = 5$ | | | $\Delta t = 10$ | | | |
|------------|----------------|-------|--------|-----------------|-------|-------|--------|
| Variant | PSNR↑ | SSIM↑ | LPIPS↓ | | PSNR↑ | SSIM↑ | LPIPS↓ |
| F-32 | 33.61 | .9541 | .0242 | | 29.93 | .9205 | .0462 |
| F-32-NoSM | 33.16 | .9493 | .0272 | | 29.34 | .9071 | .0538 |
| F-19 | 33.03 | .9524 | .0263 | | 29.52 | .9164 | .0497 |
| F-19-NoSM | 32.21 | .9415 | .0293 | | 28.53 | .8949 | .0579 |
| F-17-NoSM | 32.80 | .9452 | .0304 | | 28.82 | .8983 | .0606 |
| F-13-NoSM | 31.67 | .9376 | .0326 | | 28.06 | .8881 | .0634 |
| F-19-3view | 33.50 | .9545 | .0248 | | 29.97 | .9215 | .0452 |

TABLE III: Interpolation results of ablations on RealEstate10k with an image resolution of 512×288 pixels. F-13 and F-17 networks are trained with a depth distribution of [0.3, 16] m, while the other networks use [1, 100] m. The *3view* variant uses three input views (which might not be available in certain scenarios).




Fig. 8: Extrapolation results of our method (left) compared with ground truth (center) and Shih et al. [37] (right).

| | Torch [ms] | | TRT- | 32 [ms] | TRT-16 [ms] | | |
|-----------|------------|------|------|---------|-------------|------|--|
| Model | 288p | 540p | 288p | 540p | 288p | 540p | |
| F-32 | 28.7 | 96.8 | 27.1 | 92.2 | 12.3 | 40.4 | |
| F-32-NoSM | 27.1 | 94.1 | 25.9 | 89.2 | 11.3 | 39.7 | |
| F-19 | 16.3 | 55.2 | 14.7 | 49.3 | 7.7 | 25.3 | |
| F-19-NoSM | 15.1 | 51.5 | 12.1 | 39.8 | 5.2 | 19.3 | |
| F-17-NoSM | 13.5 | 46.3 | 11.2 | 35.8 | 4.8 | 17.4 | |
| F-13-NoSM | 10.7 | 35.8 | 9.0 | 29.7 | 3.9 | 14.0 | |

TABLE IV: Inference times of our networks on RTX 3090. We show native PyTorch and TensorRT (TRT) [56] float32/float16 versions. The times do not include PSV generation (1.5 ms @ 540p).

the results of an F-19 variant that is trained with three input views (F-19-3view). We note that inference times and the number of parameters grow with each additional PSV plane. In training and evaluation, we always choose a third frame outside of the two original source frames. The frame is chosen with at least four frames distance to the other frames. Table III shows that FaDIV-Syn benefits from more views, with the mentioned drawbacks.

Data Efficiency: FaDIV-Syn generalizes well with significantly smaller training subsets (35%, 5%, 1%). This experiment can be found in our supplementary material.

C. Inference Time

Table IV shows the inference time of the different models on one NVIDIA RTX 3090 GPU. Our full model achieves 34fps on 288p input. Removing the soft-masking network results in slightly faster inference speed. Reducing the PSV plane count yields larger gains. We especially note that F-19 is 43% faster than F-32, but attains nearly the same accuracy (see Table I). The fastest model is F-13-NoSM, as it only uses 13 depth planes and no SM network.

In addition to results on vanilla PyTorch, Table IV also shows inference times in TensorRT [56], which already boosts performance for float32 precision without losing accuracy. TensorRT offers possibilities to quantize the weights of neural networks to float16. This quantization of our models retains almost 100% accuracy for SSIM and PSNR and approximately 99% for LPIPS. Further, it leads to a significant acceleration: We can achieve up to 71 fps on 960×540 images and 256 fps for 512×288 resolution. In comparison, 3D-Photo and Stereo-Mag process 2-3 min and 93 ms per 540p image, respectively.

If faster processing times are desired without removing the soft-masking network, one can also estimate the soft-masks in half resolution and upsample them without losing much accuracy (see Table V).




Fig. 9: FaDIV-Syn is able to represent multiple layers of depth at one location and thus handles reflections correctly.

D. Qualitative Results

Continuous Depth: The fixed plane depths do not constrain FaDIV-Syn. This effect can particularly be seen on straight lines across different depths, which are preserved by our approach (see Fig. 3 and suppl. material). We conclude that FaDIV-Syn does not directly propagate information from the PSV, but properly interpolates between planes.

Occlusions & Disocclusions: Figs. 1, 3 and 7 show examples of disocclusions. Our method handles disocclusions for both interpolation and extrapolation. As shown in Figs. 1 and 9, FaDIV-Syn can also handle and represent occlusions.

Reflections and Transparency: Often methods that use depth have problems in representing transparencies and reflections (see suppl. material), since there is often more than one depth value at a certain pixel location. FaDIV-Syn is designed

| | | Accurac | y | 540p [ms] | | | |
|--------------------|-------|---------|--------|-----------|--------|--------|--|
| Method | SSIM↑ | PSNR↑ | LPIPS↓ | Torch | TRT-32 | TRT-16 | |
| F-32 | .9020 | 29.39 | .0556 | 96.8 | 89.2 | 39.7 | |
| F-32 (mixed scale) | .8967 | 28.99 | .0623 | 76.5 | 71.9 | 32.8 | |
| F-19 | .8985 | 29.04 | .0583 | 55.2 | 49.3 | 25.3 | |
| F-19 (mixed scale) | .8943 | 28.74 | .0611 | 43.4 | 37.4 | 19.4 | |

TABLE V: Mixed scale inference with 288p mask generation and 576p fusion as described in Sec. IV-C. We show extrapolation performance and timings.



Fig. 10: Interpolation from two reference views with a moving object (elevator door). See supplementary video for animation. This figure has been created with a 17-NoSM network.

in such a way that there is not only one depth for each pixel, but a multitude of information in the different depth layers. This allows recognition of the correct position of both the surface and the reflection on it, as shown in Fig. 9. Examples for transparencies can be found in Figs. 3 and 8.

Moving Objects: While dynamic scenes are more difficult for view synthesis (and one could argue that the problem is ill-posed), FaDIV-Syn nonetheless shows plausible behavior here. For example, it has learned to interpolate between positions of movable objects (see Fig. 10). This would be hard to achieve if a method estimates depth first or only blends pixels.

E. Limitations

Our approach sometimes struggles with inpainting under large camera movements. One example is the fountain/pool boundary in Fig. 7. We believe that adversarial losses could help to encourage realistic inpainting. Furthermore, we expect that semi-supervised techniques such as proposed by Hani et al. [31] could be used to increase the robustness of the method against arbitrary target poses, since the supervision offered by RealEstate10k only covers inter- and extrapolation on smooth camera trajectories. Additionally, the PSV depth distribution is currently fixed and techniques such as depth plane resampling [13] could be advantageous for varying geometries. Another issue we observed is that our network shows very small learning progress after several epochs. While we stop the training after a fixed number of epochs, the validation and testing score still improves for a long time, indicating that further gains are possible through changes in the training regime. Finally, the inference time is limited by the network itself, where compression techniques [57] could be applied to reduce network runtime even further. Note that additional demonstrations of failure cases can be found in the supplementary material.

V. CONCLUSION

We introduced FaDIV-Syn, a fast depth-independent novel view synthesis method that exceeds state-of-the-art performance in interpolation and extrapolation on the RealEstate10k

dataset. The method generalizes well to larger resolutions. Furthermore, its lightweight architecture makes our method real-time-capable with 25-256 fps, depending on output resolution and desired quality. The fast inference times make it applicable for live applications. The proposed gating module encourages self-supervised learning of soft masks, which noticeably improves performance and provides valuable insight into the network operation. Overall, we conclude that the direct usage of the PSV for RGB view synthesis is a promising approach especially for real-time applications and will inspire further research in this direction.

ACKNOWLEDGMENTS

This work was funded by grant BE 2556/16-2 (Research Unit FOR 2535 Anticipating Human Behavior) of the German Research Foundation (DFG) and the Federal Ministry of Education and Research of Germany as part of the competence center for machine learning ML2R (01IS18038C).

REFERENCES

- [1] David Whitney, Eric Rosen, Elizabeth Phillips, George Konidaris, and Stefanie Tellex. Comparing robot grasping teleoperation across desktop and virtual reality with ros reality. In *Robotics Research*, pages 335–350. Springer, 2020.
- [2] Max Schwarz, Christian Lenz, Andre Rochow, Michael Schreiber, and Sven Behnke. NimbRo Avatar: Interactive immersive telepresence with force-feedback telemanipulation. In 2021 IEEE/RSJ International Conference on Intelligent Robots and Systems (IROS), pages 5312–5319. IEEE, 2021.
- [3] Tinghui Zhou, Richard Tucker, John Flynn, Graham Fyffe, and Noah Snavely. Stereo magnification: Learning view synthesis using multiplane images. In ACM Transactions on Graphics (TOG), 2018.
- [4] Sunghoon Im, Hae-Gon Jeon, Stephen Lin, and In So Kweon. Dpsnet: End-to-end deep plane sweep stereo. In *International Conference on Learning Representations (ICLR)*, 2018.
- [5] B. Ruf, Bastian Erdnüß, and Martin Weinmann. Determining plane-sweep sampling points in image space using the crossratio for image-based depth estimation. *International Archives* of the Photogrammetry, Remote Sensing and Spatial Information Sciences (ISPRS), XLII-2/W6:325–332, 2017.
- [6] P. Huang, K. Matzen, J. Kopf, N. Ahuja, and J. Huang. DeepMVS: Learning multi-view stereopsis. In *IEEE Conference* on Computer Vision and Pattern Recognition (CVPR), 2018.
- [7] S. Cheng, Z. Xu, S. Zhu, Z. Li, L. E. Li, R. Ramamoorthi, and H. Su. Deep stereo using adaptive thin volume representation with uncertainty awareness. In *IEEE Conference on Computer Vision and Pattern Recognition (CVPR)*, 2020.
- [8] P. P. Srinivasan, R. Tucker, J. T. Barron, R. Ramamoorthi, R. Ng, and N. Snavely. Pushing the boundaries of view extrapolation with multiplane images. In *IEEE Conference on Computer Vision and Pattern Recognition (CVPR)*, 2019.
- [9] Nima Khademi Kalantari, Ting-Chun Wang, and Ravi Ramamoorthi. Learning-based view synthesis for light field cameras. *Transactions on Graphics (TOG)*, 35(6):1–10, 2016.
- [10] Robert T Collins. A space-sweep approach to true multi-image matching. In *IEEE Conference on Computer Vision and Pattern Recognition (CVPR)*, pages 358–363, 1996.
- [11] Yann N. Dauphin, Angela Fan, Michael Auli, and David Grangier. Language modeling with gated convolutional networks. In *International Conference on Machine Learning (ICML)*, 2017.
- [12] Jiahui Yu, Zhe Lin, Jimei Yang, Xiaohui Shen, Xin Lu, and Thomas S. Huang. Free-form image inpainting with gated convolution. In *Int. Conf. on Computer Vision (ICCV)*, 2019.

- [13] Phong Nguyen, Animesh Karnewar, Lam Huynh, Esa Rahtu, Jiri Matas, and Janne Heikkila. RGBD-Net: Predicting color and depth images for novel views synthesis. arXiv preprint arXiv:2011.14398, 2020.
- [14] Ayush Tewari, Ohad Fried, Justus Thies, Vincent Sitzmann, Stephen Lombardi, Kalyan Sunkavalli, Ricardo Martin-Brualla, Tomas Simon, Jason Saragih, Matthias Nießner, et al. State of the art on neural rendering. In *Computer Graphics Forum*, volume 39, pages 701–727, 2020.
- [15] Eric Penner and Li Zhang. Soft 3D reconstruction for view synthesis. ACM Transactions on Graphics (TOG), 36(6), 2017.
- [16] Peter Hedman, Julien Philip, True Price, Jan-Michael Frahm, George Drettakis, and Gabriel Brostow. Deep blending for free-viewpoint image-based rendering. ACM Transactions on Graphics (TOG), 37(6):1–15, 2018.
- [17] Peter Hedman, Tobias Ritschel, George Drettakis, and Gabriel Brostow. Scalable inside-out image-based rendering. *ACM Transactions on Graphics (TOG)*, 35(6):1–11, 2016.
- [18] R. O. Cayon, A. Djelouah, and G. Drettakis. A bayesian approach for selective image-based rendering using superpixels. In *International Conference on 3D Vision (3DV)*, 2015.
- [19] Qianqian Wang, Zhicheng Wang, Kyle Genova, Pratul P Srinivasan, Howard Zhou, Jonathan T Barron, Ricardo Martin-Brualla, Noah Snavely, and Thomas Funkhouser. IBRNet: Learning multi-view image-based rendering. 2021.
- [20] Junyuan Xie, Ross Girshick, and Ali Farhadi. Deep3D: Fully automatic 2D-to-3D video conversion with deep convolutional neural networks. In *European Conference on Computer Vision* (ECCV), pages 842–857, 2016.
- [21] Justus Thies, Michael Zollhöfer, Christian Theobalt, Marc Stamminger, and Matthias Nießner. Image-guided neural object rendering. In *International Conference on Learning Representations (ICLR)*, 2020.
- [22] Gernot Riegler and Vladlen Koltun. Free view synthesis. In European Conference on Computer Vision (ECCV), 2020.
- [23] Gernot Riegler and Vladlen Koltun. Stable view synthesis. In Conf. on Computer Vision and Pattern Rec. (CVPR), 2021.
- [24] John Flynn, Ivan Neulander, James Philbin, and Noah Snavely. DeepStereo: Learning to predict new views from the world's imagery. In Conference on Computer Vision and Pattern Recognition (CVPR), 2016.
- [25] Kara-Ali Aliev, Artem Sevastopolsky, Maria Kolos, Dmitry Ulyanov, and Victor Lempitsky. Neural point-based graphics. arXiv preprint arXiv:1906.08240v3, 2020.
- [26] Inchang Choi, Orazio Gallo, Alejandro Troccoli, Min H Kim, and Jan Kautz. Extreme view synthesis. In *IEEE International Conference on Computer Vision (CVPR)*, 2019.
- [27] Olivia Wiles, Georgia Gkioxari, Richard Szeliski, and Justin Johnson. SynSin: End-to-end view synthesis from a single image. In *IEEE Conference on Computer Vision and Pattern Recognition (CVPR)*, pages 7467–7477, 2020.
- [28] Pratul P. Srinivasan, Tongzhou Wang, Ashwin Sreelal, Ravi Ramamoorthi, and Ren Ng. Learning to synthesize a 4D RGBD light field from a single image. In *IEEE International Conference on Computer Vision (ICCV)*, 2017.
- [29] Xu Chen, Jie Song, and Otmar Hilliges. Monocular neural image based rendering with continuous view control. In International Conference on Computer Vision (ICCV), 2019.
- [30] K. Olszewski, S. Tulyakov, O. Woodford, H. Li, and L. Luo. Transformable bottleneck networks. In *IEEE International Conference on Computer Vision (ICCV)*, 2019.
- [31] Nicolai Hani, Selim Engin, Jun-Jee Chao, and Volkan Isler. Continuous object representation networks: Novel view synthesis without target view supervision. *International Conference on Neural Information Processing Systems (NeurIPS)*, 33, 2020.
- [32] Diogo C Luvizon, Gustavo Sutter P Carvalho, Andreza A dos Santos, Jhonatas S Conceicao, Jose L Flores-Campana, Luis GL

- Decker, Marcos R Souza, Helio Pedrini, Antonio Joia, and Otavio AB Penatti. Adaptive multiplane image generation from a single internet picture. In *Winter Conference on Applications of Computer Vision (WACV)*, 2021.
- [33] Richard Tucker and Noah Snavely. Single-view view synthesis with multiplane images. In *IEEE Conference on Computer Vision and Pattern Recognition (CVPR)*, pages 551–560, 2020.
- [34] Ben Mildenhall, Pratul P. Srinivasan, Rodrigo Ortiz-Cayon, Nima Khademi Kalantari, Ravi Ramamoorthi, Ren Ng, and Abhishek Kar. Local light field fusion: Practical view synthesis with prescriptive sampling guidelines. *ACM Transactions on Graphics (TOG)*, 38(4):1–14, 2019.
- [35] Benjamin Attal, Selena Ling, Aaron Gokaslan, Christian Richardt, and James Tompkin. MatryODShka: Real-time 6DoF video view synthesis using multi-sphere images. In *European Conference on Computer Vision (ECCV)*, pages 441–459, 2020.
- [36] Noah Snavely, Richard Tucker, and Shubham Tulsiani. Layer-structured 3D scene inference via view synthesis. In European Conference on Computer Vision (ECCV), pages 302–317, 2018.
- [37] Meng-Li Shih, Shih-Yang Su, Johannes Kopf, and Jia-Bin Huang. 3D photography using context-aware layered depth inpainting. In *IEEE Conference on Computer Vision and Pattern* Recognition (CVPR), pages 8028–8038, 2020.
- [38] C. Zitnick, Sing Bing Kang, Matt Uyttendaele, Simon Winder, and Richard Szeliski. High-quality video view interpolation using a layered representation. ACM Transactions on Graphics (TOG), 23(3):600–608, 2004.
- [39] Jonathan Shade, Steven Gortler, Li-wei He, and Richard Szeliski. Layered depth images. In Conf. on Computer Graphics and Interactive Techniques (SIGGRAPH), 1998.
- [40] Ben Mildenhall, Pratul P Srinivasan, Matthew Tancik, Jonathan T Barron, Ravi Ramamoorthi, and Ren Ng. NeRF: Representing scenes as neural radiance fields for view synthesis. In European Conf. on Computer Vision (ECCV), 2020.
- [41] Kai Zhang, Gernot Riegler, Noah Snavely, and Vladlen Koltun. NeRF++: Analyzing and improving neural radiance fields. arXiv preprint arXiv:2010.07492, 2020.
- [42] Alex Yu, Vickie Ye, Matthew Tancik, and Angjoo Kanazawa. pixelnerf: Neural radiance fields from one or few images. In *IEEE Conference on Computer Vision and Pattern Recognition* (CVPR), pages 4578–4587, 2021.
- [43] Keunhong Park, Utkarsh Sinha, Jonathan T. Barron, Sofien Bouaziz, Dan Goldman, Steven Seitz, and Ricardo Martin-Brualla. Deformable neural radiance fields. arXiv preprint arXiv:2011.12948, 2020.
- [44] Christian Reiser, Songyou Peng, Yiyi Liao, and Andreas Geiger. KiloNeRF: Speeding up neural radiance fields with thousands of tiny MLPs. arXiv preprint arXiv:2103.13744, 2021.
- [45] Stephan J. Garbin, Marek Kowalski, Matthew Johnson, Jamie Shotton, and Julien Valentin. FastNeRF: High-fidelity neural rendering at 200FPS. In *International Conference on Computer* Vision (ICCV), 2021.
- [46] Alex Yu, Ruilong Li, Matthew Tancik, Hao Li, Ren Ng, and Angjoo Kanazawa. PlenOctrees for real-time rendering of neural radiance fields. In *ICCV*, 2021.
- [47] Vincent Sitzmann, Semon Rezchikov, William T. Freeman, Joshua B. Tenenbaum, and Fredo Durand. Light field networks: Neural scene representations with single-evaluation rendering. In *Proc. NeurIPS*, 2021.
- [48] Albert Pumarola, Enric Corona, Gerard Pons-Moll, and Francesc Moreno-Noguer. D-NeRF: Neural radiance fields for dynamic scenes. *arXiv preprint arXiv:2011.13961*, 2020.
- [49] Guy Gafni, Justus Thies, Michael Zollhofer, and Matthias Nießner. Dynamic neural radiance fields for monocular 4D facial avatar reconstruction. In *IEEE Conference on Computer Vision and Pattern Recognition (CVPR)*, 2021.
- [50] Edgar Tretschk, Ayush Tewari, Vladislav Golyanik, Michael

- Zollhöfer, Chris toph Lassner, and Christian Theobalt. Non-rigid neural radiance fields: Reconstruction and novel view synthesis of a deforming scene from monocular video. *arXiv preprint arXiv:2012.12247*, 2020.
- [51] Olaf Ronneberger, Philipp Fischer, and Thomas Brox. U-Net: Convolutional networks for biomedical image segmentation. In International Conference on Medical Image Computing and Computer-Assisted Intervention (MICCAI), 2015.
- [52] Karen Simonyan and Andrew Zisserman. Very deep convolutional networks for large-scale image recognition. In Yoshua Bengio and Yann LeCun, editors, *International Conference on Learning Representations*, (ICLR), 2015.
- [53] Raul Mur-Artal and Juan D Tardós. ORB-SLAM2: An opensource SLAM system for monocular, stereo, and RGB-D cameras. *IEEE Transactions on Robotics (T-RO)*, 33(5), 2017.
- [54] Zhou Wang, A. C. Bovik, H. R. Sheikh, and E. P. Simoncelli. Image quality assessment: From error visibility to structural similarity. *IEEE Transactions on Image Processing (TIP)*, 13 (4):600–612, 2004.
- [55] Richard Zhang, Phillip Isola, Alexei A Efros, Eli Shechtman, and Oliver Wang. The unreasonable effectiveness of deep features as a perceptual metric. In *IEEE Conference on Computer Vision and Pattern Recognition (CVPR)*, pages 586–595, 2018.
- [56] NVIDIA. TensorRT. https://developer.nvidia.com/tensorrt.
- [57] Jian-Hao Luo, Jianxin Wu, and Weiyao Lin. ThiNet: A filter level pruning method for deep neural network compression. In Int. Conference on Computer Vision (ICCV), 2017.